Controlling Aperture and Shutter Speed to create Visual Effects

Learning goal: How to control visual effects using the manual settings in your camera - No computers or software required!!!



By Marcine Linder

Review: Basic Exposure

How many ways can you combine two numbers to add up to 10?

Exposure is determined by two factors that control the amount of light that reaches the film (or chip in a digital camera):

3+7 4+6 **Shutter speed** = how quickly the shutter in the camera opens and closes ex. 1/1000 second vs. 1/30 second (4 "stops" or 32x as much as 1/1000)

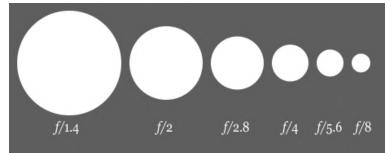
> **Aperture** = the size of the opening in the lens: ex. f 8 creates a small opening that lets in a small amount of light, f 1.4 creates a large opening that lets in a large amount of light <u>(5 "stops" or 64x as much as f8)</u>

1 + 9

2 + 8

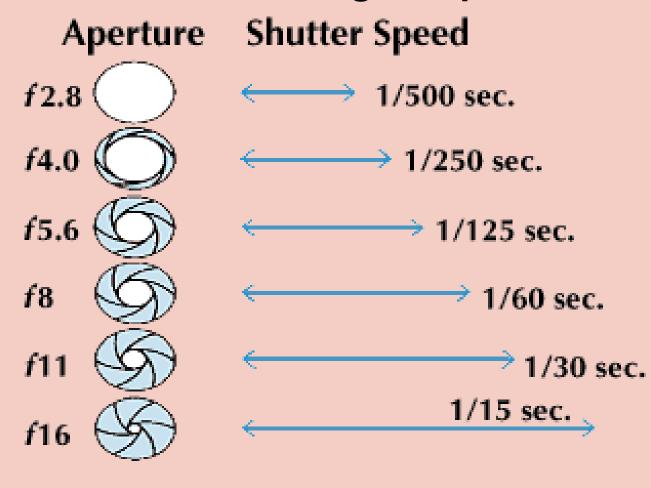
5 + 5

6 + 4



How much does exposure Increase when a stop is added? How much does exposure decrease When a stop is taken away?

All off these combinations will result in the same amount of light exposure







a) How are these two photographs the same?

b) What is different in these two photographs?

C) What is the technicalTerm for this difference?

d) What part of the camera Controls this?

e) Which setting might have been used fori) the top picture?ii) the bottom picture?

Aperture

Aperture = the size of the opening in the lens. Aperture is measured in f-stops as follows:

f 1.4, f 2, f 2.8, f 4, f 5.6, f 8, f 16, f 22,


f 1.4 lets in 2x as much light as **f2**, **f2** lets in 2x as much light as **f 2.8** etc.

f 22 lets in $\frac{1/2}{2}$ as much light as f 16, f 16 lets in $\frac{1/2}{2}$ as much light as f8 etc.

Aperture controls **two** aspects of the way the image will look:

• **exposure**: f 8 creates a small opening that lets in a small amount of light, f 1.4 creates a large opening that lets in a large amount of light

• depth of field which objects/how much depth is in focus










Shallow and Deep Depth of Field

Shallow and Deep Depth of Field




Shallow depth of field











Film still from the movie Citizen Kane which is famous for its deep depth of field



This composition of a topiary (a kind of evergreen tree) looking up from below is a fabulous use of spiral composition and deep depth. It disorientates the viewers, causing them to do several double takes before they realise what is going on. So profound is the highlight of the back light that it takes a few moments to realise it is natural and not the result of an eraser tool in an editing program. By Mike Foster - source: Flickr

Compare these images



1) How are these three photographs the same?

3) What is the technical term for this difference?4) What part of the camera controls this?

2) What is different in these three photographs?

5) Which setting might have been used fora) the left picture?b) the middle picture?

Shutter Speed

Shutter Speed = the size of the opening in the lens. Aperture is measured in fractions of a second as follows:

1/1000s, 1/500s, 1/250s, 1/125s, 1/60s, 1/30s, 1/15s, 1/8s, 1/4s, 1/2s, 1s, B
Freezes action ----- blurs action
1/500s lets in 2x as much light as 1/1000s, 1/250s lets in 2x as much light as 1/125s
1/60s lets in 1/2 as much light as 1/30s, 1/30s lets in 1/2 as much light as 1/15s etc.


Shutter Speed controls two aspects of the way the image will look:

• **exposure**: 1/500s is a fast shutter speed that doesn't allow much light to reach the film

• **degree of motion blur/freezing:** is a moving object completely frozen, somewhat blurred, or very blurred?



Fast shutter speed



Slow shutter speed



Slow Shutter Speed



Slow shutter speed



Slow Shutter Speed



Slow Shutter Speed